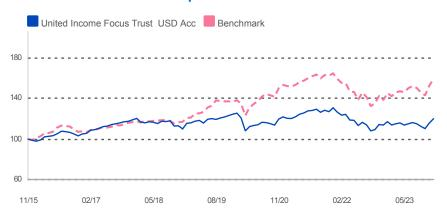


United Income Focus Trust

Investment Objective

The fund aims to provide regular income to investors with a secondary focus on capital appreciation over the medium to long term by investing globally in a diverse set of traditional and alternative asset classes. The investment universe of the fund will be broad, encompassing traditional asset classes (for example, equities and fixed income securities) and alternative asset classes (for example, real estate investment trusts, convertibles, preferred securities and currencies).

Fund Performance Since Inception in US Dollar



Fund performance is calculated on a NAV to NAV basis. Since Inception – 14 Jan 2020 – 25% MSCI All Country World Index and 75% FTSE World Government Bond 10+ Years Index (Hedged); 15 Jan 2020 – Present: 35% MSCI World Index (USD Hedged), 5% MSCI Emerging Markets Index (Unhedged), 25% Bloomberg Barclays Global Aggregate Corporate Index (USD Hedged), 15% Bloomberg Barclays Global High Yield Index (USD Hedged) and 20% FTSE World Government Bond 10+ Years Index (USD Hedged)

	Cumi	Cumulative Performance (%)				Annualised Performance (%)			
Performance	1M	3M	6M	1Y	3Y	5Y	10Y	Since Incept	
USD Acc									
Fund NAV to NAV	3.62	6.65	4.25	5.44	-0.52	1.75		2.29	
Fund (Charges applied^)	-1.56	1.32	-0.96	0.17	-2.21	0.71		1.64	
Benchmark	4.46	9.16	6.11	15.12	1.30	6.38		5.95	
USD Dist									
Fund NAV to NAV	3.57	6.73	4.41	5.51	-0.51	1.76		2.27	
Fund (Charges applied^)	-1.61	1.40	-0.81	0.23	-2.19	0.72		1.62	
Benchmark	4.46	9.16	6.11	15.12	1.30	6.38		5.95	

Fund Information

Fund Size USD 360.84 mil

Base Currency

Fund Ratings



as of 31 December 2023

Contact Details

UOB Asset Management Ltd 80 Raffles Place #03-00 UOB Plaza 2 Singapore 048624

Hotline

1800 22 22 228(8am to 8pm daily, Singapore time)

Email

uobam@UOBGroup.com

Website

uobam.com.sg





United Income Focus Trust

	Cumulative Performance (%)				Annualised Performance (%)			
Performance	1M	ЗМ	6M	1Y	3Y	5Y	10Y	Since Incept
P USD Dist								
Fund NAV to NAV	3.63	6.88	4.69	6.31	0.22	2.49		1.17
Fund (Charges applied^)	-1.55	1.53	-0.55	0.99	-1.48	1.45		0.22
Benchmark	4.46	9.16	6.11	15.12	1.30	6.38		5.74

Source: Morningstar. Performance as at 31 December 2023, USD basis, with dividends and distributions reinvested, if any. Performance figures for 1 month till 1 year show the % change, while performance figures above 1 year show the average annual compounded returns. Since inception performance under 1 year is not annualised.

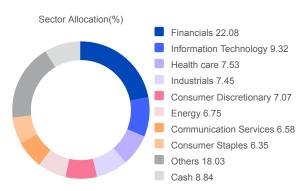
^Includes the effect of the current subscription fee that is charged, which an investor might or might not pay.

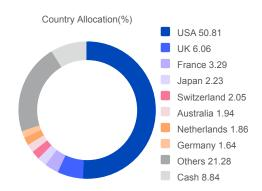


January 2024 UOB Asset Management

United Income Focus Trust

Portfolio Characteristics





Asset Allocation(%)

Top 10 Holdings(%)

Equities	41.77	ISHARES J.P. MORGAN USD EMERGI	3.36	MERCK & CO INC	0.68
Bonds	49.40	MICROSOFT CORP	0.90	EXXON MOBIL CORP	0.65
Cash	8.84	APPLE INC	0.89	COCA-COLA CO/THE	0.62
		PROCTER & GAMBLE CO/THE	0.73	AMAZON.COM INC	0.55
		TREASURY BILL 02/24 0.00000	0.69	TEXAS INSTRUMENTS INC	0.51

Share Class Details

Share Class	NAV Price	Bloomberg Ticker	ISIN Code	Inception Date	Subscription mode
USD Acc	USD 1.202	UOBUIUA SP	SG9999014567	Nov 15	Cash
USD Dist	USD 0.795	UOBUIUD SP	SG9999014575	Nov 15	Cash
P USD Dist	USD 0.797	UIFTPUD SP	SG9999017461	Aug 18	Cash

Share Class	Min. initial investment	Min. subsequent investment	Subscription fee(%)	Annual management fee(%)
USD Acc	USD 1,000	USD 500	5	1.25
USD Dist	USD 1,000	USD 500	5	1.25
P USD Dist	USD 500,000	USD 100,000	5	0.55

Dividends

Share Class	Expected Frequency	Last Distribution	Annualized Yield(%)	Ex-Div Date
USD Dist	Monthly	0.00340000	5.13	01 Dec 23
P USD Dist	Semi-Annually	0.02000000	5.02	01 Dec 23

January 2024 UOB Asset Management

United Income Focus Trust

Important Notice & Disclaimer

Investors should consider carefully whether to subscribe for units in the base currency of the Fund or for units in various classes which are denominated in their respective currencies. The difference in the performances of the Fund in various currencies, if applicable, is a reflection of fluctuating exchange rates during the relevant period

A prospectus for the fund(s) (the "Fund(s)") may be obtained from the Manager or any of its appointed distributors. Investors should read the prospectus before deciding whether to subscribe for or purchase units in the Fund(s) ("Units"). All applications for Units must be made on application forms accompanying the prospectus or otherwise as described in the prospectus. Past performance of the Fund(s) or the Manager and any prediction, projection or forecast on the economy or markets are not necessarily indicative of the future or likely performance of the Fund(s) or the Manager. Any extraordinary performance may be due to exceptional circumstances which may not be sustainable. The value of Units and any income from the Fund(s) may fall as well as rise. The above information is strictly for general information only and must not be construed as an offer or solicitation to deal in Units, nor a recommendation to invest in any company mentioned herein. Investments in unit trusts are not obligations of, deposits in, or guaranteed or insured by UOB, UOBAM, or any affiliates or distributors. The Fund may use or invest in financial derivative instruments and you should be aware of the risks associated with investments in financial derivative instruments which are described in the Fund's prospectus. An investment in unit trusts is subject to investment risks and foreign exchange risks, including the possible loss of the principal amount invested. Investors may wish to seek advice from a financial adviser before making a commitment to invest in Units. In the event an investor chooses not to seek advice from a financial adviser before making a commitment to invest in Units. In the event an investor chooses not to seek advice from a financial adviser before making a commitment to invest in Units. In the event an investor chooses not to seek advice from a financial

The blended index return is calculated by UOB Asset Management Ltd using end of day index level values licensed from MSCI ("MSCI Data"), which are provided "as is". MSCI bears no liability for or in connection with MSCI Data. MSCI full disclaimer at msci.com/notice-and-disclaimer-for-blended-index-returns.

Source: Bloomberg Index Services Limited. BLOOMBERG® is a trademark and service mark of Bloomberg Finance L.P. and its affiliates (collectively "Bloomberg"). BARCLAYS® is a trademark and service mark of Barclays Bank Plc (collectively with its affiliates, "Barclays"), used under license. Bloomberg or Bloomberg's licensors, including Barclays, own all proprietary rights in the Bloomberg Barclays indices. Neither Bloomberg nor Barclays approves or endorses this material, or guarantees the accuracy or completeness of any information herein, or makes any warranty, express or implied, as to the results to be obtained therefrom and, to the maximum extent allowed by the law, neither shall have any liability or responsibility for injury or damages arising in connection therewith.

This advertisement has not been reviewed by the Monetary Authority of Singapore.

UOB Asset Management Ltd Company Reg No. 198600120Z